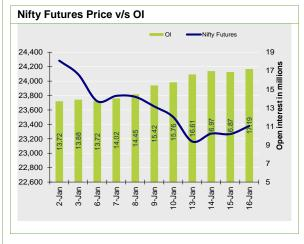


Nifty Snapshot								
	Close	Close Prv Cl. Ab chg						
Spot	23,311.80	23,213.20	98.60	0.42				
Futures	23,377.55	23,265.90	111.65	0.48				
Ol(ml shr)	17.19	16.87	0.33	1.94				
Vol (lots)	181490	150371	31119	20.69				
coc	65.75	52.70	13.05	24.8				
PCR-OI	1.01	0.82	0.19	22.7				



(in Rs cr.))	Buy		Sell			Net	
Index Fu	itures	2815.95		3	3696.92		-880.97	
Index Op	otions	238	4157.49	2365976.22		1	8181.27	
Stock Fu	itures	25	043.77	2	9675.49	-	4631.72	
Stock Op	otions	80	80976.00 814		1427.21		-451.21	
FII Ca	ısh	11,	077.77	15	5,419.72		-4,341.95	
DII Ca	sh	14,	830.61	1	1,901.89	2,928.72		
Net FII A	Net FII Activity (in Rs cr.)							
Date	ldx F	ut	Stk Fu	ıt	t Idx Opt		Cash	
16-Jan	-881	.0	-4631.	7	18181.3		-4342	
15-Jan	186	.6	1664.4		-65548.3		-4533	
14-Jan	-458	.1	3958.6		22951.3		-8132	
13-Jan	-1419	9.0	2247.	3	28047.9		-4893	
10-Jan	-1020	0.3	3867.	9	-468.1		-2255	
9-Jan	-2186	6.9	-3452.9 -22612.3		-7171			

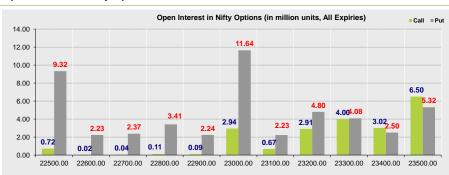
Institutional Activity in previous trading session

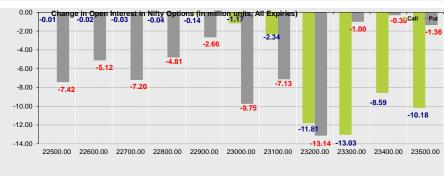
Technical Pivot (Intraday):									
	S2	S1	PIVOT	R1	R2				
NIFTY	23125	23195	23270	23340	23415				
BANKNIFTY	48315	48605	48920	49210	49525				

Summary

- Indian markets closed on positive note where buying was mainly seen in Banking, Metals, Oil & Gas Sectors. Nifty Jan Futures closed at 23377.55 (up 111.65 points) at a premium of 65.75 pts to spot.
- FIIs were net sellers in Cash to the tune of 4341.95 Cr and were net sellers in index futures to the tune of 880.97 Cr.
- India VIX increased by 1.35% to close at 15.47 touching an intraday high of 15.57.

Open Interest in Nifty Options:





- The above second chart shows previous trading day's change in Nifty options where Liquidation in OI were seen in 23500, 23400, 23300, 23200 strike Calls and at 23000, 23100, 23200 strike Puts indicating market is likely to remain range bound in the near term.
- Highest OI build-up is seen at 23500 strike Calls and 23000 strike Puts, to the tune of 6.50mn and 11.64mn respectively.

Outlook on Nifty:

Index is likely to open on a negative note today and is likely to remain range bound during the day.

Fresh Longs seen in:					Fresh Shorts seen in:				
Scrip	Price	Price chg	OI	OI Chg	Scrip	Price	Price chg	OI	OI Chg
LTTS	5234.0	8.0	0.7	17.0	CESC	151.4	-2.0	18.6	16.5
KEI	4074.0	0.9	0.6	13.3	KPITTECH	1325.2	-1.3	1.9	7.6
MFSL	1065.3	3.4	4.3	11.3	BRITANNIA	4828.5	-0.7	3.1	6.9
Short Covering seen in	:				Long Unwinding seen in	n:			
Scrip	Price	Price chg	OI	Ol Chg	Scrip	Price	Price chg	OI	OI Chg
PAYTM	898.4	4.2	17.6	-7.4	OFSS	10223.6	-2.4	0.9	-8.4
INDIANB	525.8	4.2	3.9	-6.3	KALYANKJIL	540.2	-2.4	16.7	-6.0
SBILIFE	1515.4	2.5	9.6	-6.3	EICHERMOT	5053.4	-0.7	3.8	-5.6



NIFTY50 Options OI (CE OI = Resistance) (PE OI = Support)							
Symbol	Highest CE OI	Highest PE OI	СМР				
ADANIPORTS	1200	1200	1155				
ADANIENT	2800	2800	2438				
ASIANPAINT	2500	2200	2225				
AXISBANK	1100	1000	1042				
BAJAJ-AUTO	10000	7600	8594				
BAJAJFINSV	1700	1700	1702				
BAJFINANCE	7500	7200	7271				
BHARTIARTL	1640	1600	1633				
BPCL	300	265	268				
BRITANNIA	5000	4700	4829				
CIPLA	1540	1320	1446				
COALINDIA	400	370	380				
DIVISLAB	6000	5800	5884				
DRREDDY	1400	1300	1301				
EICHERMOT	5000	5000	5053				
GRASIM	2600	2500	2355				
HCLTECH	2000	1600	1781				
HDFCBANK	1800	1560	1658				
HDFCLIFE	660	600	644				
HEROMOTOCO	4300	4000	4084				
HINDALCO	600	600	604				
HINDUNILVR	2500	2300	2354				
ICICIBANK	1300	1200	1253				
ITC	460	440	435				
INDUSINDBK	1000	960	976				

NIFTY50 Options OI (CE OI = Resistance) (PE OI = Support)								
Symbol	Highest CE OI	Highest PE OI	СМР					
INFY	2000	1800	1928					
IOC	140	130	128					
JSWSTEEL	1000	900	909					
KOTAKBANK	1860	1800	1808					
LT	3700	3500	3521					
LTIM	6500	5500	5968					
M&M	3200	2900	2985					
MARUTI	12000	12000	12052					
NESTLEIND	2300	1940	2175					
NTPC	340	300	326					
ONGC	264	250	264					
POWERGRID	310	290	299					
RELIANCE	1300	1200	1270					
SBILIFE	1440	1440	1515					
SBIN	800	700	768					
SUNPHARMA	1900	1700	1765					
TATACONSUM	1000	900	938					
TATAMOTORS	800	750	777					
TATASTEEL	140	135	128					
TCS	4300	4000	4143					
TECHM	1760	1600	1689					
TITAN	3400	3200	3325					
ULTRACEMCO	12000	11500	10654					
UPL	550	500	548					
WIPRO	310	280	287					



OI against MWPL	_			
Symbol	MWPL	Open Interest	Limit for next day	% OI
MANAPPURAM	109616743	105243000	Ban	96%
LTF	168032565	158905206	Ban	95%
CANFINHOME	18644752	17566575	145939	94%
ABFRL	94669741	87945000	Ban	93%
PVRINOX	14239644	12894981	632680	91%
KALYANKJIL	76523778	68217825	Ban	89%
ANGELONE	11609893	10055400	Ban	87%
PNB	687763516	592024000	61351340	86%
MGL	13335005	11476000	1192254	86%
SAIL	289139949	248736000	25946951	86%
RBLBANK	121536448	104385000	Ban	86%
BANDHANBNK	193371053	164819200	Ban	85%
AARTIIND	41610105	35085000	Ban	84%
HINDCOPPER	65482129	54775500	Ban	84%
IGL	77000080	63779375	9370701	83%
GNFC	17249403	14099800	2287132	82%
NMDC	689383367	544954500	109959698	79%
BANKBARODA	372635498	280293975	73709748	75%
TATACHEM	31601465	23706100	6315291	75%
CANBK	672420574	504279000	134520545	75%
BIOCON	93926056	69800000	19429753	74%
EXIDEIND	91809066	67393800	19824812	73%
CHAMBLFERT	31728204	23191400	6950393	73%
INDUSINDBK	120164716	87448000	26708480	73%
GRANULES	29633038	21444000	6707386	72%
BSOFT	32673011	22908000	8131360	70%
ABCAPITAL	162060517	111993300	41964191	69%
ADANIENT	57246033	39231900	15151831	69%
BHEL	256482590	175602000	68056460	68%
METROPOLIS	5180584	3518800	1402754	68%
PEL	24029984	15860250	6968234	66%
NATIONALUM	178967755	117952500	52066867	66%
SBICARD	59726572	38563200	18177043	65%

OI against MWP	L			
Symbol	MWPL	Open Interest	Limit for next day	% OI
IDEA	8405889130	5215120000	2770474673	62%
LICHSGFIN	60244101	37007000	20224895	61%
OFSS	4738617	2890800	1610886	61%
LTTS	5570126	3312100	1979519	59%
IRCTC	60165566	35666750	21490537	59%
DIXON	8031387	4687950	2941867	58%
BATAINDIA	12812405	7270500	4901284	57%
INDUSTOWER	247893065	136834700	98663711	55%
GMRAIRPORT	716538553	393795000	286916625	55%
HAL	37934515	20588400	15449389	54%
CONCOR	55081874	29855000	22472780	54%
LAURUSLABS	78528143	42449000	32152735	54%
NAVINFLUOR	7097559	3805025	2937656	54%
ACC	16266067	8697000	6755763	53%
HUDCO	100095000	53376675	41713575	53%
IDFCFIRSTB	1383878983	737212500	577472533	53%
SRF	29488465	15622875	12391166	53%
TATAPOWER	339616396	178517250	144118326	53%
DLF	128335464	66051150	55867540	51%
IRFC	356413800	180310800	158282310	51%
INDIAMART	6088031	3065700	2717929	50%
VEDL	339831292	170252900	152586827	50%



Derivative Recommendations:

Stock Name	Call (Buy/Sell)	Entry price	Targets	Stop Loss	Duration	Status
BIOCON (Bull Call spread)	Buy	9	16	5	Positional	Open
NIFTY Future	Buy	23280	23800	23000	1-2 Days	Open





Friday, January 17, 2025

FROM THE EQUITY DERIVATIVE DESK:

NIRAV HARISH CHHEDA

AVP - DERIVATIVES AND TECHNICAL RESEARCH

E-Mail: nirav.chheda@nirmalbang.com
Tel no: 6273-8199/8000

AMIT BHUPTANI

SNR.DERIVATIVES AND TECHNICAL RESEARCH ANALYST

E-Mail: amit.bhuptani@nirmalbang.com

Tel no: 6273-8242/8000

DISCLOSURES

Research Reports that are published by Nirmal Bang Securities Private Limited (hereinafter referred to as "NBSPL") are for private circulation only. NBSPL is a registered Research Analyst under SEBI (Research Analyst) Regulations, 2014 having Registration no. INH000001766. NBSPL is also a registered Stock Broker with National Stock Exchange of India Limited, BSE Limited, Metropolitan Stock Exchange of India Limited, Multi Commodity Exchange of India Limited, National Commodity and Derivative Exchange Limited and Indian Commodity Exchange Limited in cash and Equity and Commodities derivatives segments.

NBSPL has other business divisions with independent research teams separated by Chinese walls, and therefore may, at times, have different or contrary views on stocks and markets.

NBSPL or its associates have not been debarred / suspended by SEBI or any other regulatory authority for accessing / dealing in securities Market. NBSPL, its associates or analyst or his relatives do not hold any financial interest (Except Investment) in the subject company. NBSPL or its associates or Analyst do not have any conflict or material conflict of interest at the time of publication of the research report with the subject company. NBSPL or its associates or Analyst or his relatives may or may not hold beneficial ownership of 1% or more in the subject company at the end of the month immediately preceding the date of publication of this research report.

NBSPL or its associates / analyst has not received any compensation / managed or co-managed public offering of securities of the company covered by Analyst during the past twelve months. NBSPL or its associates have not received any compensation or other benefits from the company covered by Analyst or third party in connection with the research report. Analyst has not served as an officer, director or employee of Subject Company. NBSPL / analyst has not been engaged in market making activity of the subject company.

Analyst Certification: The research analysts and authors of these reports, hereby certify that the views expressed in this research report accurately reflects my/our personal views about the subject securities, issuers, products, sectors or industries. It is also certified that no part of the compensation of the analyst(s) was, is, or will be directly or indirectly related to the inclusion of specific recommendations or views in this research. The analyst(s) principally responsible for the preparation of this research report and has taken reasonable care to achieve and maintain independence and objectivity in making any recommendations.

DISCLAIMER

This report is for the personal information of the authorized recipient and does not construe to be any investment, legal or taxation advice to you. NBSPL is not soliciting any action based upon it. Nothing in this research shall be construed as a solicitation to buy or sell any security or product, or to engage in or refrain from engaging in any such transaction. In preparing this research, we did not take into account the investment objectives, financial situation and particular needs of the reader.

This research has been prepared for the general use of the clients of NBSPL and must not be copied, either in whole or in part, or distributed or redistributed to any other person in any form. If you are not the intended recipient you must not use or disclose the information in this research in any way. Though disseminated to all the customers simultaneously, not all customers may receive this report at the same time. NBSPL will not treat recipients as customers by virtue of their receiving this report. This report is not directed or intended for distribution to or use by any person or entity resident in a state, country or any jurisdiction, where such distribution, publication, availability or use would be contrary to law, regulation or which would subject NBSPL & its group companies to registration or licensing requirements within such jurisdictions.

The report is based on the information obtained from sources believed to be reliable, but we do not make any representation or warranty that it is accurate, complete or up-to-date and it should not be relied upon as such. We accept no obligation to correct or update the information or opinions in it. NBSPL or any of its affiliates or employees shall not be in any way responsible for any loss or damage that may arise to any person from any inadvertent error in the information contained in this report. NBSPL or any of its affiliates or employees do not provide, at any time, any express or implied warranty of any kind, regarding any matter pertaining to this report, including without limitation the implied warranties of merchantability, fitness for a particular purpose, and non-infringement. The recipients of this report should rely on their own investigations.

This information is subject to change without any prior notice. NBSPL reserves its absolute discretion and right to make or refrain from making modifications and alterations to this statement from time to time. Nevertheless, NBSPL is committed to providing independent and transparent recommendations to its clients, and would be happy to provide information in response to specific client queries.

Before making an investment decision on the basis of this research, the reader needs to consider, with or without the assistance of an adviser, whether the advice is appropriate in light of their particular investment needs, objectives and financial circumstances. There are risks involved in securities trading. The price of securities can and does fluctuate, and an individual security may even become valueless. International investors are reminded of the additional risks inherent in international investments, such as currency fluctuations and international stock market or economic conditions, which may adversely affect the value of the investment. Opinions expressed are subject to change without any notice. Neither the company nor the director or the employees of NBSPL accept any liability whatsoever for any direct, indirect, consequential or other loss arising from any use of this research and/or further communication in relation to this research. Here it may be noted that neither NBSPL, nor its directors, employees, agents or representatives shall be liable for any damages whether direct or indirect, incidental, special or consequential including lost revenue or lost profit that may arise from or in connection with the use of the information contained in this report.

Copyright of this document vests exclusively with NBSPL. Our reports are also available on our website www.nirmalbang.com